

Aut.Int. Mugello 5.245 m

ACI Racing Weekend Mugello, 8-9 Luglio 2023

Euro4 Championship - Results Race 3

Laps 18 = 94,410 km - Avg 169,085 km/h - Race Time 33'30.094

No.	Driver	Nat	Entrant	Team	Car	Class	Laps	Time	Gap	Rel.	Fastest Lap
1	13 WHARTON James	AUS	Prema Racing	Prema Racing	Tatuus F4-T421		18	33'30.094		8	1'50.785
2	3 UGOCHUKWU Ugo	USA	Prema Racing	Prema Racing	Tatuus F4-T421		18	33'31.342	1.248	1.248	7 1'50.706
3	37 SZTUKA Kacper	POL	US Racing	US Racing	Tatuus F4-T421		18	33'39.311	9.217	7.969	11 1'50.915
4	17 DOMINGUES Ivan	POR	Van Amersfoort Racing	Van Amersfoort Racing	Tatuus F4-T421		18	33'43.173	13.079	3.862	18 1'50.972
5P	23 LINDBLAD Arvid	GBR	Prema Racing	Prema Racing	Tatuus F4-T421	R	18	33'43.199	13.105	0.026	5 1'51.062
6	31 BOHRA Akshay	SGP	US Racing	US Racing	Tatuus F4-T421	R	18	33'47.053	16.959	3.854	5 1'51.345
7	47 LACORTE Nicola	ITA	Prema Racing	Prema Racing	Tatuus F4-T421	R	18	33'47.899	17.805	0.846	4 1'51.382
8	8 TAPONEN Tuukka	FIN	Prema Racing	Prema Racing	Tatuus F4-T421	R	18	33'47.909	17.815	0.010	6 1'50.708
9	66 LIU Ruiqi	CHN	US Racing	US Racing	Tatuus F4-T421	R	18	33'49.622	19.528	1.713	11 1'51.438
10	15 BADOER Brando	ITA	Van Amersfoort Racing	Van Amersfoort Racing	Tatuus F4-T421		18	33'50.003	19.909	0.381	7 1'51.051
11	14 AL DHAHERI Rashid	UAE	Prema Racing	Prema Racing	Tatuus F4-T421	R	18	33'50.760	20.666	0.757	4 1'51.500
12	12 PRADEL Gianmarco	AUS	US Racing	US Racing	Tatuus F4-T421	R	18	33'51.465	21.371	0.705	5 1'51.549
13	57 BHIROMBHAKDI Nandhavud	THA	PHM Racing	PHM Racing	Tatuus F4-T421		18	33'52.015	21.921	0.550	10 1'51.157
14	30 LUND Frederik	DNK	Van Amersfoort Racing	Van Amersfoort Racing	Tatuus F4-T421		18	33'58.330	28.236	6.315	4 1'52.184
15	4 SARRAZIN Pablo	FRA	Van Amersfoort Racing	Van Amersfoort Racing	Tatuus F4-T421		18	34'03.326	33.232	4.996	7 1'51.803
16	5 LARINI Davide	ITA	AKM Motorsport	AKM Motorsport	Tatuus F4-T421	R	18	34'04.283	34.189	0.957	9 1'51.767
17	21 HAUSMANN Tina	CHE	AKM Motorsport	AKM Motorsport	Tatuus F4-T421	R	18	34'05.413	35.319	1.130	9 1'51.730
18	76 NARAC Raphael	FRA	R-ace GP	R-ace GP	Tatuus F4-T421	R	18	34'08.845	38.751	3.432	3 1'52.178
19	93 QUINTARELLI Matteo	UAE	R-ace GP	R-ace GP	Tatuus F4-T421	R	18	34'22.490	52.396	13.645	6 1'52.892
20	16 NOBELS Aurelia Corine	BRA	Prema Racing	Prema Racing	Tatuus F4-T421		18	34'22.515	52.421	0.025	6 1'51.500
21	86 DE LA TORRE Diego	MEX	AKM Motorsport	AKM Motorsport	Tatuus F4-T421		18	34'31.801	1'01.707	9.286	9 1'53.532
22	20 DAVID Zachary	MLT	US Racing	US Racing	Tatuus F4-T421	R	18	34'37.698	1'07.604	5.897	8 1'50.647
23	71 PEEBLES Griffin	AUS	BVM Racing	BVM Racing	Tatuus F4-T421	R	18	34'44.105	1'14.011	6.407	4 1'53.398
----- Not Classified -----											
RET	9 SPINA Alfio	ITA	BVM Racing	BVM Racing	Tatuus F4-T421		10	19'00.405	8 Laps		3 1'52.232
RET	45 BEETON Jack	AUS	Van Amersfoort Racing	Van Amersfoort Racing	Tatuus F4-T421	R	10	20'24.368	8 Laps		9 1'52.751
RET	11 AKHMEDKHODJAEV Ismail	UZB	Van Amersfoort Racing	Van Amersfoort Racing	Tatuus F4-T421		6	11'47.639	12 Laps		4 1'54.417

Starting: 26 Classified: 23 Not Classified: 0 Retired: 3 Not Started: 0
 Fastest Lap N. 8 No. 20 Zachary David Time 1'50.647 Avg. 170,651 Km/h

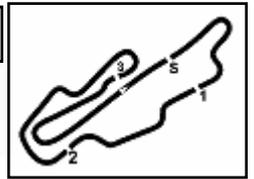
Humidity:	46%	AIR	34°C
Condition:	DRY	Track	42°C

Penalty and Infringement

20.06 **23 A. LINDBLAD** Time Penalty 5 sec Stewards decision n.12

Stewards : Ronny Guarini Franco Trinci Sandro Montani

09/07/2023 Start End
 18:28 19:03



ACI Racing Weekend Mugello, 8-9 Luglio 2023

Euro4 Championship - Results by Class Race 3

Rookie

Laps 18 = 94,410 km - Avg 167,989 km/h - Race Time 33'43.199

No.	Driver	Nat	Entrant	Team	Car	Laps	Time	Gap	Rel.	Fastest Lap
1P	23 LINDBLAD Arvid	GBR	Prema Racing	Prema Racing	Tatuus F4-T421	18	33'43.199			5 1'51.062
2	31 BOHRA Akshay	SGP	US Racing	US Racing	Tatuus F4-T421	18	33'47.053	3.854	3.854	5 1'51.345
3	47 LACORTE Nicola	ITA	Prema Racing	Prema Racing	Tatuus F4-T421	18	33'47.899	4.700	0.846	4 1'51.382
4	8 TAPONEN Tuukka	FIN	Prema Racing	Prema Racing	Tatuus F4-T421	18	33'47.909	4.710	0.010	6 1'50.708
5	66 LIU Ruiqi	CHN	US Racing	US Racing	Tatuus F4-T421	18	33'49.622	6.423	1.713	11 1'51.438
6	14 AL DHAHERI Rashid	UAE	Prema Racing	Prema Racing	Tatuus F4-T421	18	33'50.760	7.561	1.138	4 1'51.500
7	12 PRADEL Gianmarco	AUS	US Racing	US Racing	Tatuus F4-T421	18	33'51.465	8.266	0.705	5 1'51.549
8	5 LARINI Davide	ITA	AKM Motorsport	AKM Motorsport	Tatuus F4-T421	18	34'04.283	21.084	12.818	9 1'51.767
9	21 HAUSMANN Tina	CHE	AKM Motorsport	AKM Motorsport	Tatuus F4-T421	18	34'05.413	22.214	1.130	9 1'51.730
10	76 NARAC Raphael	FRA	R-ace GP	R-ace GP	Tatuus F4-T421	18	34'08.845	25.646	3.432	3 1'52.178
11	93 QUINTARELLI Matteo	UAE	R-ace GP	R-ace GP	Tatuus F4-T421	18	34'22.490	39.291	13.645	6 1'52.892
12	20 DAVID Zachary	MLT	US Racing	US Racing	Tatuus F4-T421	18	34'37.698	54.499	15.208	8 1'50.647
13	71 PEEBLES Griffin	AUS	BVM Racing	BVM Racing	Tatuus F4-T421	18	34'44.105	1'00.906	6.407	4 1'53.398
----- Not Classified -----										
RET	45 BEETON Jack	AUS	Van Amersfoort Racing	Van Amersfoort Racing	Tatuus F4-T421	10	20'24.368	8 Laps		9 1'52.751

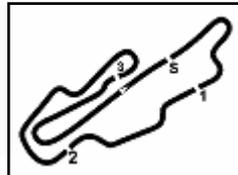
Starting: 14 Classified: 13 Not Classified: 0 Retired: 1 Not Started: 0
 Fastest Lap N. 8 No. 20 Zachary David Time 1'50.647 Avg. 170,651 Km/h

Humidity:	46%	AIR	34°C
Condition:	DRY	Track	42°C

Clerk of the Course : Antonio Canu

Race Director : Alessandro Ferrari

Start	End
09/07/2023 18:28	19:03



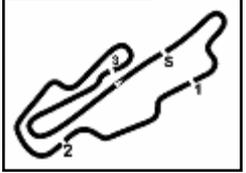
Aut.Int. Mugello 5.245 m

ACI Racing Weekend Mugello, 8-9 Luglio 2023
Euro4 Championship - Lap Chart Race 3

		Lap																	
		1	2	3	4	5	6	7	8	9	10	11	12	13	14	15	16	17	18
1	13	13	13	13	13	13	13	13	13	13	13	13	13	13	13	13	13	13	13
2	23	3	3	3	3	3	3	3	3	3	3	3	3	3	3	3	3	3	3
3	3	23	23	23	23	23	23	23	23	23	23	23	23	23	23	23	23	23	23
4	37	37	37	37	37	37	37	37	37	37	37	37	37	37	37	37	37	37	37
5	31	31	31	31	31	31	31	31	31	31	31	31	31	31	31	31	17	17	17
6	17	17	17	17	17	17	17	17	17	17	17	17	17	17	17	17	31	31	31
7	47	47	47	47	47	47	47	47	47	47	47	47	47	47	47	47	47	47	47
8	14	14	14	14	14	14	14	14	14	14	14	14	8	8	8	8	8	8	8
9	12	12	12	12	12	12	15	15	15	15	15	8	14	15	15	15	66	66	66
10	66	66	66	66	66	66	12	12	12	8	8	15	15	14	14	66	15	15	15
11	76	30	15	15	15	15	66	66	8	66	66	66	66	66	66	14	14	14	14
12	9	15	30	30	8	8	8	8	66	12	12	12	12	12	12	12	12	12	12
13	30	9	9	9	30	30	30	30	57	57	57	57	57	57	57	57	57	57	57
14	15	76	76	8	9	9	9	57	30	30	30	30	30	30	30	30	30	30	30
15	8	8	8	76	57	57	57	9	9	9	76	76	76	76	76	4	4	4	4
16	45	57	57	57	76	76	76	76	76	76	4	4	4	4	4	76	5	5	5
17	4	4	4	20	16	16	16	4	4	4	5	5	5	5	5	5	21	21	21
18	57	16	20	4	4	4	4	5	5	5	21	21	21	21	21	21	76	76	76
19	16	20	16	16	71	71	5	21	21	21	93	93	93	93	93	93	93	93	93
20	71	71	71	71	21	21	71	71	93	93	71	71	86	86	16	16	16	16	16
21	21	21	21	21	5	5	21	93	71	71	86	86	71	16	86	86	86	86	86
22	20	45	45	45	93	93	93	86	86	86	16	16	16	71	71	71	20	20	20
23	93	93	93	93	86	86	86	16	16	16	20	20	20	20	20	20	20	71	71
24	86	5	5	5	11	11	20	20	20	20									
25	5	86	86	86	20	20	45	45	45	45									
26	11	11	11	11	45	45													

Final Result		
1	13	WHARTON J. Laps 18
2	3	UGOCHUKWU U. 1.248
3	23	LINDBLAD A. 8.105
4	37	SZTUKA K. 9.217
5	17	DOMINGUES I. 13.079
6	31	BOHRA A. 16.959
7	47	LACORTE N. 17.805
8	8	TAPONEN T. 17.815
9	66	LIU R. 19.528
10	15	BADOER B. 19.909
11	14	AL DHAHERI R. 20.666
12	12	PRADEL G. 21.371
13	57	BHIROMBHAKDI N. 21.921
14	30	LUND F. 28.236
15	4	SARRAZIN P. 33.232
16	5	LARINI D. 34.189
17	21	HAUSMANN T. 35.319
18	76	NARAC R. 38.751
19	93	QUINTARELLI M. 52.396
20	16	NOBELS A. 52.421
21	86	DE LA TORRE D. 1'01.707
22	20	DAVID Z. 1'07.604
23	71	PEEBLES G. 1'14.011
RET	9	SPINA A. 8 Laps
RET	45	BEETON J. 8 Laps
RET	11	AKHMEDKHODJAEV 12 Laps





ACI Racing Weekend Mugello, 8-9 Luglio 2023

Euro4 Championship - Best Sectors & Speed Race 3

RESULTS

			Laps
1	13 WHARTON James	Tatuus F4-T421	18
2	3 UGOCHUKWU Ugo	Tatuus F4-T421	1,248
3	23 LINDBLAD Arvid	Tatuus F4-T421	8.105
4	37 SZTUKA Kacper	Tatuus F4-T421	9.217
5	17 DOMINGUES Ivan	Tatuus F4-T421	13.079
6	31 BOHRA Akshay	Tatuus F4-T421	16.959
7	47 LACORTE Nicola	Tatuus F4-T421	17.805
8	8 TAPONEN Tuukka	Tatuus F4-T421	17.815
9	66 LIU Ruiqi	Tatuus F4-T421	19.528
10	15 BADOER Brando	Tatuus F4-T421	19.909
11	14 AL DHAHERI Rashid	Tatuus F4-T421	20.666
12	12 PRADEL Gianmarco	Tatuus F4-T421	21.371
13	57 BHIROMBHAKDI Nandhavud	Tatuus F4-T421	21.921
14	30 LUND Frederik	Tatuus F4-T421	28.236
15	4 SARRAZIN Pablo	Tatuus F4-T421	33.232
16	5 LARINI Davide	Tatuus F4-T421	34.189
17	21 HAUSMANN Tina	Tatuus F4-T421	35.319
18	76 NARAC Raphael	Tatuus F4-T421	38.751
19	93 QUINTARELLI Matteo	Tatuus F4-T421	52.396
20	16 NOBELS Aurelia Corine	Tatuus F4-T421	52.421
21	86 DE LA TORRE Diego	Tatuus F4-T421	1'01.707
22	20 DAVID Zachary	Tatuus F4-T421	1'07.604
23	71 PEEBLES Griffin	Tatuus F4-T421	1'14.011
RET	9 SPINA Alfio	Tatuus F4-T421	8 Laps
RET	45 BEETON Jack	Tatuus F4-T421	8 Laps
RET	11 AKHMEDKHODJAEV Ismail	Tatuus F4-T421	12 Laps

SPEED

1	20 DAVID Zachary	Tatuus F4-T421	233,3
2	66 LIU Ruiqi	Tatuus F4-T421	233,3
3	8 TAPONEN Tuukka	Tatuus F4-T421	233,3
4	30 LUND Frederik	Tatuus F4-T421	232,8
5	45 BEETON Jack	Tatuus F4-T421	232,8
6	57 BHIROMBHAKDI Nandhavud	Tatuus F4-T421	232,8
7	9 SPINA Alfio	Tatuus F4-T421	232,3
8	4 SARRAZIN Pablo	Tatuus F4-T421	232,3
9	5 LARINI Davide	Tatuus F4-T421	232,3
10	31 BOHRA Akshay	Tatuus F4-T421	231,8
11	76 NARAC Raphael	Tatuus F4-T421	231,3
12	16 NOBELS Aurelia Corine	Tatuus F4-T421	231,3
13	47 LACORTE Nicola	Tatuus F4-T421	230,8
14	86 DE LA TORRE Diego	Tatuus F4-T421	230,3
15	37 SZTUKA Kacper	Tatuus F4-T421	229,8
16	12 PRADEL Gianmarco	Tatuus F4-T421	229,3
17	15 BADOER Brando	Tatuus F4-T421	229,3
18	17 DOMINGUES Ivan	Tatuus F4-T421	229,3
19	93 QUINTARELLI Matteo	Tatuus F4-T421	228,8
20	14 AL DHAHERI Rashid	Tatuus F4-T421	228,3
21	21 HAUSMANN Tina	Tatuus F4-T421	227,8
22	3 UGOCHUKWU Ugo	Tatuus F4-T421	226,9
23	23 LINDBLAD Arvid	Tatuus F4-T421	225,9
24	71 PEEBLES Griffin	Tatuus F4-T421	225,5
25	11 AKHMEDKHODJAEV Ismail	Tatuus F4-T421	225,5
26	13 WHARTON James	Tatuus F4-T421	225,0

SEG. 1

1	8 TAPONEN Tuukka	27.151
2	20 DAVID Zachary	27.166
3	17 DOMINGUES Ivan	27.259
4	16 NOBELS Aurelia Corine	27.265
5	13 WHARTON James	27.266
6	3 UGOCHUKWU Ugo	27.293
7	31 BOHRA Akshay	27.296
8	23 LINDBLAD Arvid	27.320
9	47 LACORTE Nicola	27.326
10	14 AL DHAHERI Rashid	27.329
11	15 BADOER Brando	27.341
12	37 SZTUKA Kacper	27.344
13	66 LIU Ruiqi	27.347
14	12 PRADEL Gianmarco	27.366
15	57 BHIROMBHAKDI Nandh	27.401
16	30 LUND Frederik	27.414
17	4 SARRAZIN Pablo	27.434
18	21 HAUSMANN Tina	27.455
19	5 LARINI Davide	27.464
20	9 SPINA Alfio	27.518
21	76 NARAC Raphael	27.572
22	93 QUINTARELLI Matteo	27.695
23	86 DE LA TORRE Diego	27.747
24	45 BEETON Jack	27.865
25	11 AKHMEDKHODJAEV Is	27.870
26	71 PEEBLES Griffin	27.937

SEG. 2

1	20 DAVID Zachary	21.899
2	3 UGOCHUKWU Ugo	21.907
3	13 WHARTON James	21.945
4	23 LINDBLAD Arvid	21.972
5	37 SZTUKA Kacper	22.004
6	17 DOMINGUES Ivan	22.030
7	8 TAPONEN Tuukka	22.037
8	57 BHIROMBHAKDI Nandh	22.050
9	12 PRADEL Gianmarco	22.109
10	31 BOHRA Akshay	22.114
11	15 BADOER Brando	22.157
12	47 LACORTE Nicola	22.192
13	5 LARINI Davide	22.211
14	14 AL DHAHERI Rashid	22.214
15	30 LUND Frederik	22.217
16	66 LIU Ruiqi	22.240
17	16 NOBELS Aurelia Corine	22.257
18	21 HAUSMANN Tina	22.294
19	76 NARAC Raphael	22.314
20	4 SARRAZIN Pablo	22.315
21	9 SPINA Alfio	22.332
22	71 PEEBLES Griffin	22.439
23	45 BEETON Jack	22.532
24	93 QUINTARELLI Matteo	22.565
25	86 DE LA TORRE Diego	22.671
26	11 AKHMEDKHODJAEV Is	23.026

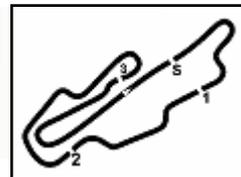
SEG. 3

1	20 DAVID Zachary	33.881
2	13 WHARTON James	33.924
3	3 UGOCHUKWU Ugo	33.962
4	15 BADOER Brando	33.967
5	17 DOMINGUES Ivan	33.970
6	8 TAPONEN Tuukka	33.992
7	23 LINDBLAD Arvid	34.053
8	57 BHIROMBHAKDI Nandh	34.081
9	47 LACORTE Nicola	34.110
10	37 SZTUKA Kacper	34.138
11	66 LIU Ruiqi	34.225
12	21 HAUSMANN Tina	34.236
13	5 LARINI Davide	34.252
14	14 AL DHAHERI Rashid	34.273
15	12 PRADEL Gianmarco	34.289
16	30 LUND Frederik	34.294
17	76 NARAC Raphael	34.296
18	16 NOBELS Aurelia Corine	34.303
19	4 SARRAZIN Pablo	34.328
20	31 BOHRA Akshay	34.375
21	9 SPINA Alfio	34.450
22	45 BEETON Jack	34.521
23	93 QUINTARELLI Matteo	34.625
24	86 DE LA TORRE Diego	34.874
25	71 PEEBLES Griffin	34.906
26	11 AKHMEDKHODJAEV Is	35.102

SEG. 4

1	8 TAPONEN Tuukka	27.335
2	66 LIU Ruiqi	27.387
3	37 SZTUKA Kacper	27.392
4	47 LACORTE Nicola	27.439
5	15 BADOER Brando	27.444
6	17 DOMINGUES Ivan	27.467
7	31 BOHRA Akshay	27.478
8	3 UGOCHUKWU Ugo	27.501
9	21 HAUSMANN Tina	27.504
10	57 BHIROMBHAKDI Nandh	27.524
11	16 NOBELS Aurelia Corine	27.533
12	20 DAVID Zachary	27.534
13	14 AL DHAHERI Rashid	27.537
14	12 PRADEL Gianmarco	27.565
15	13 WHARTON James	27.576
16	23 LINDBLAD Arvid	27.602
17	4 SARRAZIN Pablo	27.615
18	5 LARINI Davide	27.655
19	76 NARAC Raphael	27.694
20	9 SPINA Alfio	27.702
21	93 QUINTARELLI Matteo	27.720
22	45 BEETON Jack	27.749
23	30 LUND Frederik	27.753
24	71 PEEBLES Griffin	27.876
25	86 DE LA TORRE Diego	27.892
26	11 AKHMEDKHODJAEV Is	28.282





ACI Racing Weekend Mugello, 8-9 Luglio 2023

Euro4 Championship - Chronological Analysis Race 3

Start at 18:28'02.919

3 U. UGOCHUKWU (1'50.706)								8 T. TAPONEN (1'50.708)							
Lap	Seg.1	Seg.2	Seg.3	Seg.4	Lap Time	km/h	Local Time	Lap	Seg.1	Seg.2	Seg.3	Seg.4	Lap Time	km/h	Local Time
1		22.960	35.351	27.715	2'00.942		18:30'03.861	1		23.612	35.758	28.547	2'05.027		18:30'07.946
2	27.293	22.275	34.109	27.617	1'51.294	226,9	18:31'55.155	2	28.092	22.802	34.823	27.567	1'53.284	231,3	18:32'01.230
3	27.372	22.017	34.160	27.578	1'51.127	222,7	18:33'46.282	3	27.813	22.297	34.434	27.685	1'52.229	231,8	18:33'53.459
4	27.383	21.954	33.980	27.513	1'50.830	224,5	18:35'37.112	4	27.531	22.365	34.493	27.541	1'51.930	233,3	18:35'45.389
5	27.315	21.998	34.023	27.531	1'50.867	224,1	18:37'27.979	5	27.566	22.251	34.223	27.386	1'51.426	226,9	18:37'36.815
6	27.316	21.959	33.985	27.521	1'50.781	223,6	18:39'18.760	6	27.151	22.165	33.992	27.400	1'50.708	225,5	18:39'27.523
7	27.312	21.907	33.962	27.525	1'50.706	223,6	18:41'09.466	7	27.257	22.370	34.621	27.395	1'51.643	226,4	18:41'19.166
8	27.375	22.040	34.070	27.552	1'51.037	225,0	18:43'00.503	8	27.521	22.425	34.448	27.439	1'51.833	228,8	18:43'10.999
9	27.330	22.001	33.965	27.501	1'50.797	224,5	18:44'51.300	9	27.479	22.107	34.162	27.425	1'51.173	227,8	18:45'02.172
10	27.323	21.907	34.138	27.534	1'50.902	224,1	18:46'42.202	10	27.638	22.037	34.161	27.335	1'51.171	224,5	18:46'53.343
11	27.365	21.961	34.140	27.525	1'50.991	223,6	18:48'33.193	11	27.418	22.409	34.590	27.667	1'52.084	226,9	18:48'45.427
12	27.336	21.968	34.475	27.519	1'51.298	224,5	18:50'24.491	12	27.488	22.159	34.392	27.391	1'51.430	231,8	18:50'36.857
13	27.336	22.009	34.148	27.551	1'51.044	224,1	18:52'15.535	13	27.661	22.288	34.285	27.427	1'51.661	224,5	18:52'28.518
14	27.458	22.024	34.536	27.609	1'51.627	224,1	18:54'07.162	14	27.474	22.507	34.552	27.480	1'52.013	230,3	18:54'20.531
15	27.430	22.151	34.328	27.648	1'51.557	224,1	18:55'58.719	15	27.973	22.450	34.556	27.487	1'52.466	223,6	18:56'12.997
16	27.509	22.092	34.214	27.579	1'51.394	224,5	18:57'50.113	16	27.738	22.836	34.927	27.454	1'52.955	230,3	18:58'05.952
17	27.535	22.123	34.369	27.713	1'51.740	223,6	18:59'41.853	17	27.892	22.492	34.577	27.430	1'52.391	229,3	18:59'58.343
18	27.759	22.235	34.600	27.814	1'52.408	224,1	19:01'34.261	18	27.781	22.454	34.607	27.643	1'52.485	229,8	19:01'50.828
Race Time 33'31.342								Race Time 33'47.909							

4 P. SARRAZIN (1'51.803)								9 A. SPINA (1'52.232)							
Lap	Seg.1	Seg.2	Seg.3	Seg.4	Lap Time	km/h	Local Time	Lap	Seg.1	Seg.2	Seg.3	Seg.4	Lap Time	km/h	Local Time
1		23.909	35.767	27.962	2'05.299		18:30'08.218	1		23.740	35.886	28.084	2'04.497		18:30'07.416
2	28.241	23.668	34.848	27.916	1'54.673	232,3	18:32'02.891	2	28.216	22.598	34.638	27.814	1'53.266	232,3	18:32'00.682
3	27.621	22.426	34.479	27.615	1'52.141	226,9	18:33'55.032	3	27.523	22.332	34.615	27.762	1'52.232	225,5	18:33'52.914
4	27.800	22.366	35.201	27.665	1'53.032	226,4	18:35'48.064	4	27.739	22.467	34.450	27.702	1'52.358	229,8	18:35'45.272
5	28.233	23.279	34.803	27.683	1'53.998	226,9	18:37'42.062	5	27.852	22.677	34.698	27.781	1'53.008	226,9	18:37'38.280
6	27.556	22.315	34.328	27.644	1'51.843	225,9	18:39'33.905	6	27.518	22.692	34.728	27.816	1'52.754	226,9	18:39'31.034
7	27.434	22.331	34.386	27.652	1'51.803	225,9	18:41'25.708	7	27.677	22.429	34.539	27.867	1'52.512	226,4	18:41'23.546
8	27.520	22.511	34.711	28.257	1'52.999	227,4	18:43'18.707	8	27.968	22.593	34.781	27.967	1'53.309	225,9	18:43'16.855
9	27.695	22.492	34.580	27.774	1'52.541	225,9	18:45'11.248	9	27.721	22.449	34.756	28.009	1'52.935	224,5	18:45'09.790
10	27.619	22.530	34.624	27.908	1'52.681	227,4	18:47'03.929	10	27.811	22.579	35.042	28.102	1'53.534	224,1	18:47'03.324
11	27.929	22.822	34.953	28.035	1'53.739	229,8	18:48'57.668	Race Time 19'00.405							
12	27.644	22.317	34.497	27.866	1'52.324	224,5	18:50'49.992	Race Time 19'00.405							
13	27.573	22.327	34.555	27.707	1'52.162	225,0	18:52'42.154	Race Time 19'00.405							
14	27.706	22.524	34.506	27.769	1'52.505	226,9	18:54'34.659	Race Time 19'00.405							
15	27.728	22.660	34.584	27.850	1'52.822	227,4	18:56'27.481	Race Time 19'00.405							
16	27.689	22.400	34.571	27.909	1'52.569	228,3	18:58'20.050	Race Time 19'00.405							
17	27.653	22.566	34.789	28.058	1'53.066	223,1	19:00'13.116	Race Time 19'00.405							
18	27.718	22.547	34.793	28.071	1'53.129	222,7	19:02'06.245	Race Time 19'00.405							
Race Time 34'03.326								Race Time 19'00.405							

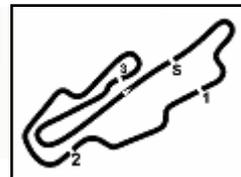
11 I. AKHMEDKHODJAEV (1'54.417)							
Lap	Seg.1	Seg.2	Seg.3	Seg.4	Lap Time	km/h	Local Time
1		24.902	36.041	28.282	2'08.713		18:30'11.632
2	27.980	23.181	35.333	28.878	1'55.372	225,5	18:32'07.004
3	27.986			28.358	1'58.541	223,1	18:34'05.545
4	27.870	23.026	35.164	28.357	1'54.417	220,0	18:35'59.962
5	27.932	23.052	35.102	28.528	1'54.614	220,9	18:37'54.576
6	27.998	23.224	35.489	29.271	1'55.982	219,5	18:39'50.558
Race Time 11'47.639							

5 D. LARINI (1'51.767)								12 G. PRADEL (1'51.549)							
Lap	Seg.1	Seg.2	Seg.3	Seg.4	Lap Time	km/h	Local Time	Lap	Seg.1	Seg.2	Seg.3	Seg.4	Lap Time	km/h	Local Time
1		24.907	36.065	27.839	2'07.886		18:30'10.805	1		23.702	35.512	27.788	2'03.148		18:30'06.067
2	28.235	23.156	35.258	27.755	1'54.404	229,8	18:32'05.209	2	27.633	22.601	34.805	27.641	1'52.680	228,8	18:31'58.747
3	28.143	23.079	35.259	27.666	1'54.147	230,3	18:33'59.356	3	27.473	22.291	34.624	27.649	1'52.037	228,3	18:33'50.784
4	28.022	22.969	35.007	27.805	1'53.803	232,3	18:35'53.159	4	27.451	22.332	34.475	27.674	1'51.932	229,3	18:35'42.716
5	28.095	22.733	35.065	27.655	1'53.548	231,3	18:37'46.707	5	27.366	22.180	34.438	27.565	1'51.549	225,9	18:37'34.265
6	27.464	22.358	34.479	27.713	1'52.014	224,1	18:39'38.721	6	27.514	22.206	34.400	27.708	1'51.828	225,9	18:39'26.093
7	27.893	22.452	34.358	28.299	1'53.002	229,3	18:41'31.723	7	28.008	22.403	34.429	27.697	1'52.537	225,5	18:41'18.630
8	27.787	22.496	34.439	27.757	1'52.479	221,3	18:43'24.202	8	27.590	22.322	34.289	27.621	1'51.822	225,5	18:43'10.452
9	27.575	22.211	34.252	27.729	1'51.767	223,6	18:45'15.969	9	27.572	22.109	34.341	27.646	1'51.668	225,0	18:45'02.120
10	27.563	22.473	34.524	27.690	1'52.250	220,4	18:47'08.219	10	27.904	22.497	34.776	27.677	1'52.854	223,6	18:46'54.974
11	27.476	22.293	34.407	27.704	1'51.880	222,2	18:49'00.099	11	27.488	22.312	34.529	27.683	1'52.012	228,8	18:48'46.986
12	27.569	22.246	34.451	27.718	1'51.984	223,1	18:50'52.083	12	27.575	22.300	34.559	27.748	1'52.182	226,4	18:50'39.168
13	27.576	22.267	34.661	27.667	1'52.171	223,6	18:52'44.254	13	27.574	22.393	34.687	27.636	1'52.290	226,9	18:52'31.458
14	27.548	22.480	34.555	27.758	1'52.341	222,7	18:54'36.595	14	27.543	22.308	34.688	27.669	1'52.208	226,4	18:54'23.666
15	27.538	22.517	34.532	27.657	1'52.244	222,2	18:56'28.839	15	27.634	22.337	34.630	27.753	1'52.354	227,4	18:56'16.020
16	27.540	22.625	34.823	27.848	1'52.836	223,1	18:58'21.675	16	27.762	22.437	34.848	27.653	1'52.700	225,5	18:58'08.720
17	27.527	22.572	34.684	27.759	1'52.542	227,4	19:00'14.217	17	27.587	22.432	34.938	27.705	1'52.662	226,9	19:00'01.382
18	27.712	22.552	34.776	27.945	1'52.985	222,2	19:02'07.202	18	27.698	22.658	34.975	27.671	1'53.002	227,4	19:01'54.384
Race Time 34'04.283								Race Time 19'01'54.384							

09/07/2023

P = Pits In/Out - C = Lap Time Cancelled





ACI Racing Weekend Mugello, 8-9 Luglio 2023

Euro4 Championship - Chronological Analysis Race 3

Start at 18:28'02.919

Race Time 33'51.465

Race Time 33'50.003

2 / 5

13 J. WHARTON (1'50.785)								16 A. NOBELS (1'51.500)							
Lap	Seg.1	Seg.2	Seg.3	Seg.4	Lap Time	km/h	Local Time	Lap	Seg.1	Seg.2	Seg.3	Seg.4	Lap Time	km/h	Local Time
1		22.237	34.292	27.783	1'58.491		18:30'01.410	1		24.357	35.265	27.807	2'05.679		18:30'08.598
2	27.505	22.256	34.143	27.705	1'51.609	220,4	18:31'53.019	2	28.242	23.563	34.780	27.844	1'54.429	231,3	18:32'03.027
3	27.316	22.162	34.207	27.616	1'51.301	222,2	18:33'44.320	3	28.170	22.525	34.646	27.693	1'53.034	227,4	18:33'56.061
4	27.356	22.043	34.098	27.596	1'51.093	222,7	18:35'35.413	4	27.330	22.374	34.884	27.583	1'52.171	225,9	18:35'48.232
5	27.295	21.995	33.924	27.587	1'50.801	222,2	18:37'26.214	5	27.629	23.344	34.367	27.640	1'52.980	229,3	18:37'41.212
6	27.358	21.945	33.963	27.587	1'50.853	222,2	18:39'17.067	6	27.407	22.257	34.303	27.533	1'51.500	225,0	18:39'32.712
7	27.345	21.989	33.974	27.576	1'50.884	222,2	18:41'07.951	7	27.265	22.474	34.440	27.761	1'51.940	228,8	18:41'24.652
8	27.270	21.988	33.940	27.587	1'50.785	221,8	18:42'58.736	8	27.828	22.370	34.446	46.525	2'11.169	231,3	18:43'35.821
9	27.287	22.044	34.051	27.611	1'50.993	224,1	18:44'49.729	9	28.532	22.468	34.436	27.742	1'53.178	205,7	18:45'28.999
10	27.266	21.993	34.032	27.588	1'50.879	222,7	18:46'40.608	10	27.413	22.568	34.577	27.615	1'52.173	223,6	18:47'21.172
11	27.345	22.082	34.081	27.590	1'51.098	222,2	18:48'31.706	11	27.479	22.399	34.395	27.587	1'51.860	225,5	18:49'13.032
12	27.354	22.024	34.191	27.593	1'51.162	225,0	18:50'22.868	12	28.062	23.511	35.353	28.092	1'55.018	230,3	18:51'08.050
13	27.405	22.093	34.200	27.658	1'51.356	221,3	18:52'14.224	13	28.477	23.063	35.583	28.041	1'55.164	231,3	18:53'03.214
14	27.407	22.193	34.126	27.626	1'51.352	223,6	18:54'05.576	14	27.886	22.420	34.389	27.542	1'52.237	222,2	18:54'55.451
15	27.451	22.090	34.266	27.738	1'51.545	221,3	18:55'57.121	15	28.116	22.510	34.658	27.619	1'52.903	225,9	18:56'48.354
16	27.412	22.212	34.261	27.667	1'51.552	221,8	18:57'48.673	16	27.570	22.367	34.529	27.620	1'52.086	222,7	18:58'40.440
17	27.490	22.273	34.331	27.675	1'51.769	223,1	18:59'40.442	17	27.546	22.648	34.538	27.632	1'52.364	223,6	19:00'32.804
18	27.536	22.341	34.580	28.114	1'52.571	222,2	19:01'33.013	18	27.558	22.462	34.623	27.987	1'52.630	224,5	19:02'25.434
Race Time 33'30.094								Race Time 34'22.515							

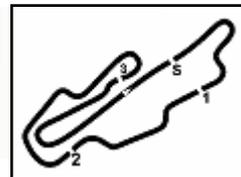
14 R. AL DHAHERI (1'51.500)								17 I. DOMINGUES (1'50.972)							
Lap	Seg.1	Seg.2	Seg.3	Seg.4	Lap Time	km/h	Local Time	Lap	Seg.1	Seg.2	Seg.3	Seg.4	Lap Time	km/h	Local Time
1		23.767	35.349	27.844	2'02.838		18:30'05.757	1		23.516	35.169	27.732	2'02.070		18:30'04.989
2	27.531	22.643	34.852	27.562	1'52.588	228,3	18:31'58.345	2	27.489	22.686	34.747	27.597	1'52.519	225,9	18:31'57.508
3	27.355	22.516	34.494	27.711	1'52.076	226,4	18:33'50.421	3	27.418	22.269	34.774	27.614	1'52.075	227,4	18:33'49.583
4	27.329	22.312	34.273	27.586	1'51.500	227,4	18:35'41.921	4	27.354	22.100	34.508	27.590	1'51.552	226,9	18:35'41.135
5	27.343	22.352	34.336	27.537	1'51.568	226,9	18:37'33.489	5	27.406	22.030	34.334	27.492	1'51.262	227,4	18:37'32.397
6	27.359	22.214	34.327	27.651	1'51.551	225,9	18:39'25.040	6	27.447	22.230	34.526	27.621	1'51.824	227,4	18:39'24.221
7	27.477	22.218	34.312	27.577	1'51.584	227,4	18:41'16.624	7	27.259	22.181	34.458	27.511	1'51.409	226,4	18:41'15.630
8	27.436	22.240	34.522	27.596	1'51.794	227,8	18:43'08.418	8	27.620	22.315	34.470	27.487	1'51.892	229,3	18:43'07.522
9	27.474	22.514	34.563	27.672	1'52.223	228,3	18:45'00.641	9	27.704	22.358	34.483	27.500	1'52.045	228,3	18:44'59.567
10	27.336	22.341	34.481	27.646	1'51.804	226,4	18:46'52.445	10	27.436	22.344	34.591	27.599	1'51.970	227,4	18:46'51.537
11	27.558	22.642	34.563	27.694	1'52.457	227,4	18:48'44.902	11	27.833	22.404	34.381	27.689	1'52.307	227,8	18:48'43.844
12	27.423	22.326	34.406	27.735	1'51.890	225,9	18:50'36.792	12	27.505	22.279	34.460	27.677	1'51.921	227,4	18:50'35.765
13	27.863	22.582	34.466	27.779	1'52.690	227,4	18:52'29.482	13	27.486	22.256	34.471	27.613	1'51.826	226,4	18:52'27.591
14	27.890	22.461	34.477	27.663	1'52.491	223,1	18:54'21.973	14	27.697	22.309	34.550	27.611	1'52.167	226,9	18:54'19.758
15	27.758	22.413	34.510	27.600	1'52.281	226,4	18:56'14.254	15	27.670	22.378	34.764	27.467	1'52.279	226,9	18:56'12.037
16	27.948	22.754	34.771	27.692	1'53.165	227,4	18:58'07.419	16	27.814	22.578	33.970	27.623	1'51.985	223,1	18:58'04.022
17	27.583	22.713	34.833	27.897	1'53.026	226,9	19:00'00.445	17	27.387	22.139	33.991	27.581	1'51.098	222,2	18:59'55.120
18	28.005	22.662	34.958	27.609	1'53.234	228,3	19:01'53.679	18	27.362	22.033	34.064	27.513	1'50.972	222,7	19:01'46.092
Race Time 33'50.760								Race Time 33'43.173							

15 B. BADOER (1'51.051)								20 Z. DAVID (1'50.647)							
Lap	Seg.1	Seg.2	Seg.3	Seg.4	Lap Time	km/h	Local Time	Lap	Seg.1	Seg.2	Seg.3	Seg.4	Lap Time	km/h	Local Time
1		23.967	35.550	27.979	2'04.903		18:30'07.822	1		24.649	35.837	27.540	2'06.607		18:30'09.526
2	27.701	22.256	34.509	27.729	1'52.195	228,3	18:32'00.017	2	27.617	23.468	34.999	27.620	1'53.704	227,4	18:32'03.230
3	27.341	22.158	34.320	27.529	1'51.348	228,8	18:33'51.365	3	27.769	22.282	34.474	27.567	1'52.092	230,8	18:33'55.322
4	27.490	22.305	34.661	27.552	1'52.008	228,3	18:35'43.373	4	27.166	22.245	34.395	27.589	1'51.395	230,3	18:35'46.717
5	27.445	22.312	34.283	27.444	1'51.484	227,8	18:37'34.857	5	28.291	24.688	39.946	1'07.699	2'40.624P	233,3	18:38'27.341
6	27.473	22.287	34.287	27.507	1'51.554	227,8	18:39'26.411	6	34.524	22.392	34.234	27.736	1'58.886P	157,2	18:40'26.227
7	27.354	22.254	33.967	27.476	1'51.051	229,3	18:41'17.462	7	27.381	22.043	33.953	27.558	1'50.935	220,4	18:42'17.162
8	27.372	22.167	34.207	27.513	1'51.259	224,5	18:43'08.721	8	27.312	21.899	33.881	27.555	1'50.647	221,3	18:44'07.809
9	27.576	22.382	34.627	27.693	1'52.278	228,3	18:45'00.999	9	27.364	21.942	34.018	27.563	1'50.887	221,8	18:45'58.696
10	27.466	22.294	34.378	27.622	1'51.760	227,8	18:46'52.759	10	27.278	21.960	34.027	27.571	1'50.836	221,3	18:47'49.532
11	27.607	22.543	34.688	27.653	1'52.491	229,3	18:48'45.250	11	27.414	21.983	33.945	27.534	1'50.876	221,3	18:49'40.408
12	27.952	22.476	34.341	27.646	1'52.415	227,8	18:50'37.665	12	27.530	21.961	34.080	27.587	1'51.158	221,3	18:51'31.566
13	27.541	22.447	34.457	27.506	1'51.951	226,9	18:52'29.616	13	27.423	22.076	33.999	27.627	1'51.125	221,8	18:53'22.691
14	27.544	22.157	34.218	27.581	1'51.500	228,3	18:54'21.116	14	27.380	22.314	34.128	27.597	1'51.419	222,2	18:55'14.110
15	27.739	22.503	34.551	27.495	1'52.288	226,9	18:56'13.404	15	27.393	22.198	33.960	27.571	1'51.122	221,8	18:57'05.232
16	27.651	22.698	35.223	27.699	1'53.271	227,8	18:58'06.675	16	27.414	22.147	34.275	27.673	1'51.509	222,7	18:58'56.741
17	27.733	22.502	34.685	28.783	1'53.703	225,0	19:00'00.378	17	27.432	22.197	34.761	28.061	1'52.451	222,7	19:00'49.192
18	27.749	22.388	34.765	27.642	1'52.544	226,9	19:01'52.922	18	27.501	22.208	34.162	27.554	1'51.425	222,2	19:02'40.617

09/07/2023

P = Pits In/Out - C = Lap Time Cancelled





ACI Racing Weekend Mugello, 8-9 Luglio 2023

Euro4 Championship - Chronological Analysis Race 3

Start at 18:28'02.919

3 / 5

Race Time 34'37.698

Race Time 33'58.330

21 T. HAUSMANN (1'51.730)								31 A. BOHRA (1'51.345)							
Lap	Seg.1	Seg.2	Seg.3	Seg.4	Lap Time	km/h	Local Time	Lap	Seg.1	Seg.2	Seg.3	Seg.4	Lap Time	km/h	Local Time
1		24.709	35.665	27.703	2'06.524		18:30'09.443	1		23.626	35.066	27.523	2'01.495		18:30'04.414
2	28.488	23.316	35.439	27.673	1'54.916	222,7	18:32'04.359	2	27.831	22.678	34.709	27.537	1'52.755	231,8	18:31'57.169
3	28.218	22.976	34.730	27.658	1'53.582	225,0	18:33'57.941	3	27.407	22.362	34.684	27.491	1'51.944	226,9	18:33'49.113
4	28.217	22.603	34.907	27.859	1'53.586	227,4	18:35'51.527	4	27.330	22.289	34.499	27.515	1'51.633	226,4	18:35'40.746
5	27.854	22.840	35.117	27.599	1'53.410	226,9	18:37'44.937	5	27.296	22.114	34.457	27.478	1'51.345	225,5	18:37'32.091
6	28.105	22.690	34.896	27.857	1'53.548	220,0	18:39'38.485	6	27.439	22.275	34.383	27.483	1'51.580	225,0	18:39'23.671
7	28.498	23.158	35.179	28.008	1'54.843	223,1	18:41'33.328	7	27.359	22.312	34.476	27.557	1'51.704	225,9	18:41'15.375
8	27.523	22.591	34.236	27.543	1'51.893	225,5	18:43'25.221	8	27.591	22.309	34.436	27.531	1'51.867	225,9	18:43'07.242
9	27.469	22.294	34.377	27.590	1'51.730	225,0	18:45'16.951	9	27.661	22.406	34.375	27.558	1'52.000	225,5	18:44'59.242
10	27.455	22.435	34.319	27.567	1'51.776	225,9	18:47'08.727	10	27.393	22.309	34.703	27.642	1'52.047	224,1	18:46'51.289
11	27.565	22.473	34.512	27.706	1'52.256	227,8	18:49'00.983	11	27.803	22.376	34.390	27.650	1'52.219	224,5	18:48'43.508
12	27.554	22.512	34.522	27.569	1'52.157	224,5	18:50'53.140	12	27.481	22.309	34.481	27.570	1'51.841	225,5	18:50'35.349
13	27.642	22.467	34.479	27.667	1'52.255	227,4	18:52'45.395	13	27.569	22.272	34.444	27.547	1'51.832	225,0	18:52'27.181
14	27.541	22.615	34.556	27.504	1'52.216	225,9	18:54'37.611	14	27.861	22.280	34.511	27.597	1'52.249	225,5	18:54'19.430
15	27.625	22.536	34.596	27.544	1'52.301	224,5	18:56'29.912	15	27.691	22.433	34.747	27.658	1'52.529	224,5	18:56'11.959
16	27.650	22.667	34.613	27.634	1'52.564	226,9	18:58'22.476	16	27.801	23.387	34.584	27.516	1'53.288	224,5	18:58'05.247
17	27.710	22.721	34.982	27.902	1'53.315	226,9	19:00'15.791	17	27.569	22.410	34.680	27.582	1'52.241	226,9	18:59'57.488
18	27.691	22.596	34.623	27.631	1'52.541	223,6	19:02'08.332	18	27.634	22.437	34.818	27.595	1'52.484	226,9	19:01'49.972
Race Time 34'05.413								Race Time 33'47.053							

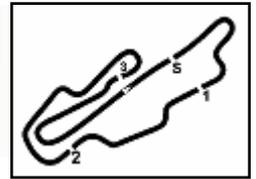
23 A. LINDBLAD (1'51.062)								37 K. SZTUKA (1'50.915)							
Lap	Seg.1	Seg.2	Seg.3	Seg.4	Lap Time	km/h	Local Time	Lap	Seg.1	Seg.2	Seg.3	Seg.4	Lap Time	km/h	Local Time
1		23.134	34.631	27.981	2'00.771		18:30'03.690	1		23.503	34.899	27.737	2'01.250		18:30'04.169
2	27.983	22.316	34.218	27.694	1'52.211	220,4	18:31'55.901	2	27.843	22.462	34.465	27.587	1'52.357	229,8	18:31'56.526
3	27.497	22.138	34.195	27.723	1'51.553	224,1	18:33'47.454	3	27.415	22.205	34.300	27.479	1'51.399	226,4	18:33'47.925
4	27.463	21.977	34.059	27.740	1'51.239	225,9	18:35'38.693	4	27.472	22.150	34.244	27.416	1'51.282	227,8	18:35'39.207
5	27.393	21.972	34.095	27.602	1'51.062	224,1	18:37'29.755	5	27.412	22.069	34.162	27.477	1'51.120	227,4	18:37'30.327
6	27.379	21.991	34.070	27.639	1'51.079	225,0	18:39'20.834	6	27.383	22.122	34.138	27.396	1'51.039	227,8	18:39'21.366
7	27.368	22.139	34.140	27.717	1'51.364	224,5	18:41'12.198	7	27.422	22.153	34.235	27.486	1'51.296	227,8	18:41'12.662
8	27.387	22.098	34.104	27.659	1'51.248	224,1	18:43'03.446	8	27.427	22.139	34.334	27.415	1'51.315	228,3	18:43'03.977
9	27.320	21.999	34.159	27.729	1'51.207	222,7	18:44'54.653	9	27.429	22.128	34.265	27.421	1'51.243	228,8	18:44'55.220
10	27.388	22.106	34.053	27.606	1'51.153	225,0	18:46'45.806	10	27.529	22.219	34.150	27.455	1'51.353	227,4	18:46'46.573
11	27.341	22.048	34.175	27.721	1'51.285	222,7	18:48'37.091	11	27.344	22.004	34.175	27.392	1'50.915	226,4	18:48'37.488
12	27.776	22.155	34.287	27.680	1'51.898	223,6	18:50'28.989	12	27.748	22.262	34.320	27.504	1'51.834	228,8	18:50'29.322
13	27.767	22.186	34.245	27.673	1'51.871	221,8	18:52'20.860	13	27.763	22.229	34.410	27.464	1'51.866	229,3	18:52'21.188
14	27.725	22.170	34.371	27.713	1'51.979	223,1	18:54'12.839	14	27.722	22.252	34.430	27.546	1'51.950	229,3	18:54'13.138
15	27.729	22.197	34.215	27.673	1'51.814	224,1	18:56'04.653	15	27.905	22.231	34.316	27.446	1'51.898	229,3	18:56'05.036
16	27.888	22.333	34.196	27.632	1'52.049	223,1	18:57'56.702	16	27.771	22.392	34.516	27.465	1'52.144	228,3	18:57'57.180
17	27.907	22.165	34.322	27.864	1'52.258	221,8	18:59'48.960	17	27.792	22.218	34.470	27.433	1'51.913	227,8	18:59'49.093
18	27.733	22.279	34.503	27.643	1'52.158	219,1	19:01'41.118	18	29.089	22.183	34.414	27.451	1'53.137	227,4	19:01'42.230
Race Time 33'38.199								Race Time 33'39.311							

30 F. LUND (1'52.184)								45 J. BEETON (1'52.751)							
Lap	Seg.1	Seg.2	Seg.3	Seg.4	Lap Time	km/h	Local Time	Lap	Seg.1	Seg.2	Seg.3	Seg.4	Lap Time	km/h	Local Time
1		23.744	35.476	27.942	2'04.623		18:30'07.542	1		23.938	36.094	28.086	2'05.188		18:30'08.107
2	27.414	22.455	34.564	27.803	1'52.236	232,8	18:31'59.778	2	28.240	23.149	34.946	29.930	1'56.265	232,8	18:32'04.372
3	27.935	22.437	34.449	28.088	1'52.909	224,1	18:33'52.687	3	28.566	22.977	35.200	27.933	1'54.676	223,6	18:33'59.048
4	27.731	22.345	34.294	27.814	1'52.184	222,7	18:35'44.871	4	27.908	22.741	35.099	27.949	1'53.697	226,4	18:35'52.745
5	27.562	22.318	35.359	27.810	1'53.049	223,1	18:37'37.920	5	27.865	22.784	35.273	1'33.278	2'59.200P	225,5	18:38'51.945
6	27.672	22.656	34.551	27.758	1'52.637	223,1	18:39'30.557	6	35.199	23.042	35.519	28.264	2'02.024P	153,6	18:40'53.969
7	27.677	22.362	34.506	27.819	1'52.364	222,2	18:41'22.921	7	28.468	22.759	34.979	28.013	1'54.219	208,1	18:42'48.188
8	27.681	22.382	34.394	27.760	1'52.217	222,2	18:43'15.138	8	27.893	22.586	34.755	27.880	1'53.114	220,0	18:44'41.302
9	27.759	22.312	34.557	27.972	1'52.600	222,7	18:45'07.738	9	27.937	22.532	34.521	27.761	1'52.751	220,4	18:46'34.053
10	27.818	22.542	34.586	27.807	1'52.753	226,9	18:47'00.491	10	27.907	22.579	34.999	27.749	1'53.234	221,8	18:48'27.287
Race Time 20'24.368															
47 N. LACORTE (1'51.382)															
Lap	Seg.1	Seg.2	Seg.3	Seg.4	Lap Time	km/h	Local Time	Lap	Seg.1	Seg.2	Seg.3	Seg.4	Lap Time	km/h	Local Time
1								1		23.718	35.197	27.852	2'02.497		18:30'05.416
2								2	27.525	22.611	34.798	27.589	1'52.523	227,4	18:31'57.939
3								3	27.402	22.351	34.641	27.677	1'52.071	227,8	18:33'50.010
4								4	27.326	22.280	34.337	27.439	1'51.382	228,3	18:35'41.392
5								5	27.524	22.316	34.110	27.496	1'51.446	230,8	18:37'32.838

09/07/2023

P = Pits In/Out - C = Lap Time Cancelled





ACI Racing Weekend Mugello, 8-9 Luglio 2023

Euro4 Championship - Chronological Analysis Race 3

Aut.Int. Mugello 5.245 m

Start at 18:28'02.919

4 / 5

6	27.419	22.326	34.294	27.827	1'51.866	227,8	18:39'24.704	6	27.937	22.663	35.007	28.040	1'53.647	224,5	18:39'38.451
7	27.388	22.192	34.300	27.566	1'51.446	226,9	18:41'16.150	7	28.374	23.205	35.155	27.945	1'54.679	221,3	18:41'33.130
8	27.481	22.312	34.488	27.604	1'51.885	228,3	18:43'08.035	8	28.268	22.793	35.268	28.102	1'54.431	224,5	18:43'27.561
9	27.476	22.653	34.363	27.543	1'52.035	229,3	18:45'00.070	9	28.305	22.781	35.373	28.064	1'54.523	222,7	18:45'22.084
10	27.467	22.333	34.479	27.635	1'51.914	226,9	18:46'51.984	10	28.201	22.636	35.837	28.169	1'54.843	224,1	18:47'16.927
11	27.634	22.606	34.395	27.580	1'52.215	225,9	18:48'44.199	11	28.516	23.043	35.747	28.111	1'55.417	223,1	18:49'12.344
12	27.623	22.392	34.390	27.530	1'51.935	225,9	18:50'36.134	12	28.435	23.111	35.600	28.114	1'55.260	222,2	18:51'07.604
13	27.593	22.364	34.408	27.522	1'51.887	228,3	18:52'28.021	13	28.679	23.103	35.567	28.192	1'55.541	222,2	18:53'03.145
14	27.563	22.599	34.558	27.707	1'52.427	228,3	18:54'20.448	14	28.779	23.307	36.016	28.243	1'56.345	221,3	18:54'59.490
15	27.805	22.391	34.348	27.794	1'52.338	225,0	18:56'12.786	15	28.450	23.193	36.070	28.222	1'55.935	221,8	18:56'55.425
16	27.704	22.942	34.806	27.573	1'53.025	225,0	18:58'05.811	16	28.643	23.350	36.264	28.422	1'56.679	221,8	18:58'52.104
17	27.608	22.483	34.454	27.610	1'52.155	226,9	18:59'57.966	17	28.566	23.310	36.956	28.718	1'57.550	221,3	19:00'49.654
18	27.824	22.452	34.627	27.949	1'52.852	228,8	19:01'50.818	18	28.860	23.404	36.593	28.513	1'57.370	224,5	19:02'47.024

Race Time 33'47.899

Race Time 34'44.105

57 N. BHIROMBHAKDI (1'51.157)								76 R. NARAC (1'52.178)							
Lap	Seg.1	Seg.2	Seg.3	Seg.4	Lap Time	km/h	Local Time	Lap	Seg.1	Seg.2	Seg.3	Seg.4	Lap Time	km/h	Local Time
1		24.062	35.689	27.929	2'05.487		18:30'08.406	1		23.668	36.174	28.021	2'04.333		18:30'07.252
2	28.121	23.275	34.897	27.734	1'54.027	230,8	18:32'02.433	2	28.634	22.730	34.799	27.694	1'53.857	227,8	18:32'01.109
3	27.550	22.173	34.366	27.591	1'51.680	225,5	18:33'54.113	3	27.655	22.314	34.406	27.803	1'52.178	226,4	18:33'53.287
4	27.510	22.489	34.722	27.643	1'52.364	225,5	18:35'46.477	4	27.843	22.796	34.622	27.788	1'53.049	227,8	18:35'46.336
5	27.401	22.390	34.574	27.871	1'52.236	232,8	18:37'38.713	5	28.145	22.423	34.409	27.879	1'52.856	228,3	18:37'39.192
6	27.587	22.546	34.647	27.608	1'52.388	228,3	18:39'31.101	6	27.588	22.443	34.797	27.941	1'52.769	229,3	18:39'31.961
7	27.991	22.447	34.568	27.627	1'52.633	225,9	18:41'23.734	7	27.572	22.452	34.572	27.984	1'52.580	227,4	18:41'24.541
8	27.418	22.286	34.294	27.524	1'51.522	230,8	18:43'15.256	8	28.129	22.696	34.546	28.139	1'53.510	228,8	18:43'18.051
9	27.967	22.391	34.396	27.645	1'52.399	228,8	18:45'07.655	9	27.698	22.475	34.368	28.097	1'52.638	225,5	18:45'10.689
10	27.407	22.050	34.148	27.552	1'51.157	227,8	18:46'58.812	10	27.620	22.383	34.791	28.081	1'52.875	229,8	18:47'03.564
11	27.451	22.156	34.081	27.666	1'51.354	224,5	18:48'50.166	11	27.609	22.472	34.296	28.197	1'52.574	231,3	18:48'56.138
12	27.451	22.166	34.188	27.700	1'51.505	224,1	18:50'41.671	12	27.727	22.456	34.384	28.066	1'52.633	221,8	18:50'48.771
13	27.516	22.161	34.279	27.602	1'51.558	224,1	18:52'33.229	13	27.798	22.322	34.400	28.293	1'52.813	221,8	18:52'41.584
14	27.529	22.315	34.342	27.647	1'51.833	225,9	18:54'25.062	14	27.760	22.353	34.389	28.128	1'52.630	224,1	18:54'34.214
15	27.545	22.236	34.430	27.712	1'51.923	225,5	18:56'16.985	15	27.794	22.357	34.712	28.121	1'52.984	223,1	18:56'27.198
16	27.598	22.402	34.539	27.641	1'52.180	225,9	18:58'09.165	16	28.464	22.636	34.772	28.324	1'54.196	222,2	18:58'21.394
17	27.668	22.518	34.781	27.774	1'52.741	229,8	19:00'01.906	17	28.125	22.879	35.264	28.487	1'54.755	223,1	19:00'16.149
18	27.767	22.701	34.839	27.721	1'53.028	228,3	19:01'54.934	18	28.268	22.941	35.447	28.959	1'55.615	225,5	19:02'11.764

Race Time 33'52.015

Race Time 34'08.845

66 R. LIU (1'51.438)								86 D. DE LA TORRE (1'53.532)							
Lap	Seg.1	Seg.2	Seg.3	Seg.4	Lap Time	km/h	Local Time	Lap	Seg.1	Seg.2	Seg.3	Seg.4	Lap Time	km/h	Local Time
1		23.718	35.736	27.887	2'04.005		18:30'06.924	1		24.551	36.097	27.892	2'07.756		18:30'10.675
2	27.567	22.429	34.576	27.697	1'52.269	224,1	18:31'59.193	2	28.070	23.229	35.665	28.084	1'55.048	230,3	18:32'05.723
3	27.437	22.371	34.548	27.574	1'51.930	226,4	18:33'51.123	3	27.996	23.117	35.549	28.010	1'54.672	228,8	18:34'00.395
4	27.347	22.432	34.603	27.559	1'51.941	227,8	18:35'43.064	4	27.902	23.316	35.388	27.897	1'54.503	225,9	18:35'54.898
5	27.364	22.252	34.466	27.422	1'51.504	228,8	18:37'34.568	5	27.808	22.893	35.000	27.974	1'53.675	225,5	18:37'48.573
6	27.486	22.274	34.391	27.474	1'51.625	228,8	18:39'26.193	6	27.816	22.698	35.107	28.022	1'53.643	222,7	18:39'42.216
7	28.068	22.714	34.488	27.405	1'52.675	225,5	18:41'18.868	7	27.747	22.703	35.030	28.122	1'53.602	224,1	18:41'35.818
8	27.584	22.426	34.399	27.387	1'51.796	230,8	18:43'10.664	8	27.921	22.772	35.021	27.980	1'53.694	224,1	18:43'29.512
9	28.131	22.380	34.229	27.454	1'52.194	230,8	18:45'02.858	9	27.924	22.840	34.874	27.894	1'53.532	224,5	18:45'23.044
10	27.457	22.414	34.353	27.437	1'51.661	227,4	18:46'54.519	10	27.761	22.962	35.308	28.013	1'54.044	224,5	18:47'17.088
11	27.351	22.240	34.225	27.622	1'51.438	225,0	18:48'45.957	11	28.111	22.845	35.117	29.282	1'55.355	224,5	18:49'12.443
12	27.603	22.514	34.455	27.438	1'52.010	228,8	18:50'37.967	12	28.502	23.461	35.375	28.073	1'55.411	222,2	18:51'07.854
13	27.579	22.495	34.595	27.474	1'52.143	231,3	18:52'30.110	13	27.870	22.671	34.970	28.048	1'53.559	225,5	18:53'01.413
14	27.520	22.627	34.493	27.459	1'52.099	228,3	18:54'22.209	14	27.996	22.750	35.066	28.086	1'53.898	222,7	18:54'55.311
15	27.807	22.548	34.513	27.400	1'52.268	231,8	18:56'14.477	15	28.577	23.212	35.542	28.012	1'55.343	220,9	18:56'50.654
16	27.551	22.552	34.681	27.535	1'52.319	233,3	18:58'06.796	16	28.184	23.041	34.992	28.260	1'54.477	222,7	18:58'45.131
17	27.756	22.838	34.551	28.021	1'53.166	228,8	18:59'59.962	17	28.116	23.090	35.280	28.189	1'54.675	221,8	19:00'39.806
18	27.705	22.497	34.686	27.691	1'52.579	225,5	19:01'52.541	18	28.136	23.053	35.444	28.281	1'54.914	223,1	19:02'34.720

Race Time 33'49.622

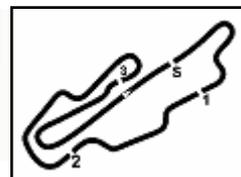
Race Time 34'31.801

71 G. PEBBLES (1'53.398)								93 M. QUINTARELLI (1'52.892)							
Lap	Seg.1	Seg.2	Seg.3	Seg.4	Lap Time	km/h	Local Time	Lap	Seg.1	Seg.2	Seg.3	Seg.4	Lap Time	km/h	Local Time
1		24.048	35.717	27.944	2'06.426		18:30'09.345	1		24.655	35.823	27.944	2'07.339		18:30'10.258
2	28.288	23.219	35.483	27.888	1'54.878	225,5	18:32'04.223	2	27.888	23.459	35.363	27.990	1'54.700	226,9	18:32'04.958
3	28.201	22.596	34.906	27.891	1'53.594	224,5	18:33'57.817	3	28.158	23.132	35.170	27.720	1'54.180	225,5	18:33'59.138
4	28.021	22.439	35.062	27.876	1'53.398	225,0	18:35'51.215	4	28.006	23.052	34.915	27.959	1'53.932	225,5	18:35'53.070
5	27.945	22.580	35.184	27.880	1'53.589	224,1	18:37'44.804	5	27.845	22.839	35.578	27.953	1'54.215	228,8	18:37'47.285

09/07/2023

P = Pits In/Out - C = Lap Time Cancelled





Aut.Int. Mugello 5.245 m

ACI Racing Weekend Mugello, 8-9 Luglio 2023

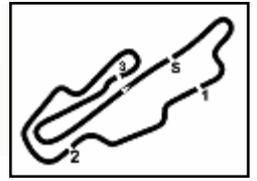
Euro4 Championship - Chronological Analysis Race 3

Start at 18:28'02.919

6	27.746	22.633	34.625	27.888	1'52.892	227,8	18:39'40.177
7	27.695	22.927	35.170	27.907	1'53.699	226,9	18:41'33.876
8	27.802	22.992	35.011	28.156	1'53.961	226,9	18:43'27.837
9	27.712	22.567	34.723	28.062	1'53.064	226,9	18:45'20.901
10	27.793	22.565	34.713	28.068	1'53.139	221,8	18:47'14.040
11	27.804	22.634	34.784	28.028	1'53.250	221,3	18:49'07.290
12	27.845	22.651	34.794	28.076	1'53.366	221,8	18:51'00.656
13	27.888	22.900	35.067	28.082	1'53.937	220,4	18:52'54.593
14	27.917	22.855	34.946	28.143	1'53.861	223,1	18:54'48.454
15	28.011	22.852	35.018	28.095	1'53.976	222,2	18:56'42.430
16	28.028	22.837	35.039	28.048	1'53.952	221,3	18:58'36.382
17	28.106	22.914	35.188	28.267	1'54.475	220,4	19:00'30.857
18	28.082	22.972	35.309	28.189	1'54.552	223,1	19:02'25.409

Race Time 34'22.490





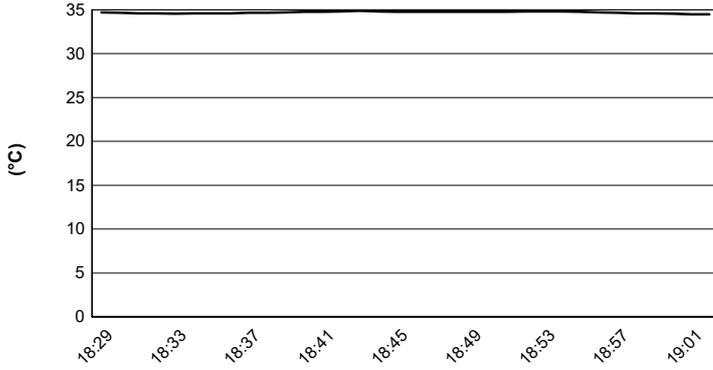
Aut.Int. Mugello 5.245 m

ACI Racing Weekend Mugello, 8-9 Luglio 2023

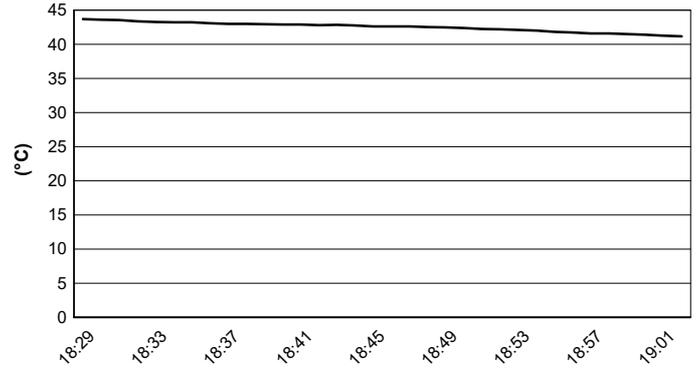
Euro4 Championship - Weather Report Race 3

Session started 18:28 - Session ended 19:03

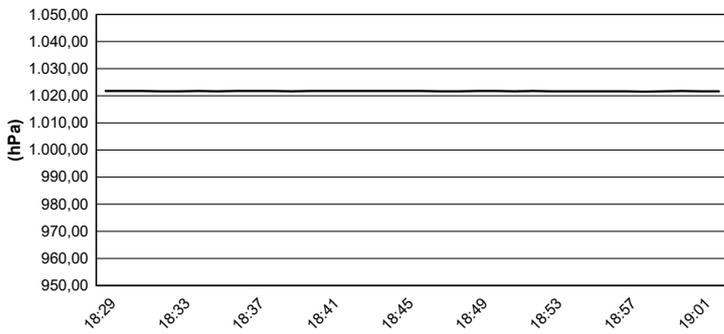
Air Temperature



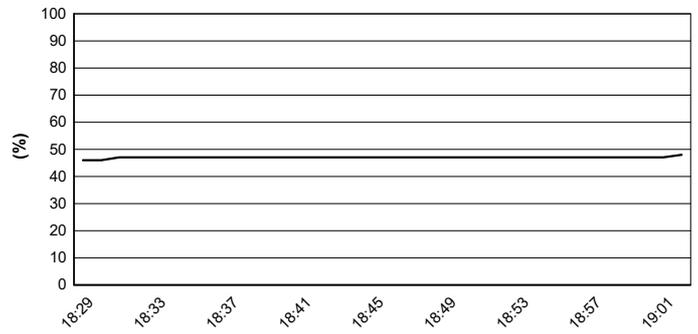
Track Temperature



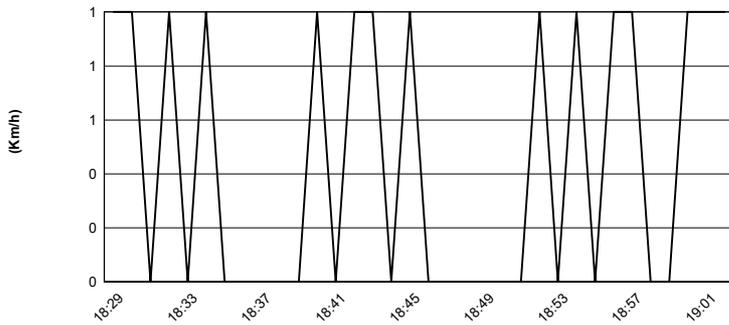
Air Pressure



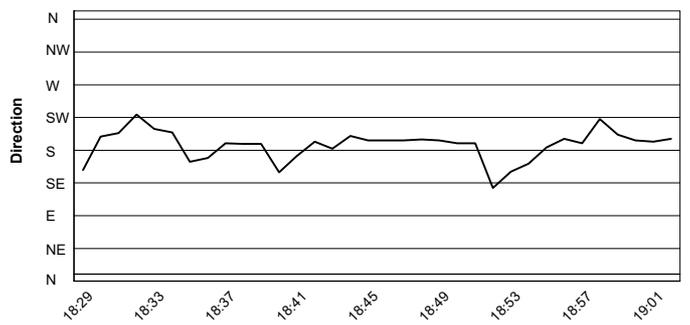
Humidity



Wind Speed

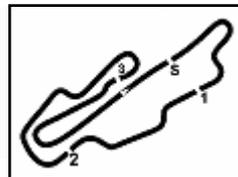


Wind Direction



09/07/2023





Aut.Int. Mugello 5.245 m

ACI Racing Weekend Mugello, 8-9 Luglio 2023
Euro4 Championship - Starting Grid - Race 3 (Duration: 30' +1 Lap)

13	86	DE LA TORRE D. AKM Motorsport	Tatuus 1'50.627	11	AKHMEDKHODJAEV I Van Amersfoort Racing	Tatuus
12	5	LARINI D. AKM Motorsport	Tatuus 1'49.658	93	QUINTARELLI M. R-ace GP	Tatuus 1'49.775
11	21	HAUSMANN T. AKM Motorsport	Tatuus 1'49.632	71	PEEBLES G. BVM Racing	Tatuus 1'49.641
10	4	SARRAZIN P. Van Amersfoort Racing	Tatuus 1'49.579	16	NOBELS A. Prema Racing	Tatuus 1'49.455
9	30	LUND F. Van Amersfoort Racing	Tatuus 1'49.416	57	BHIROMBHAKDI N. PHM Racing	Tatuus 1'49.544
8	9	SPINA A. BVM Racing	Tatuus 1'49.033	45	BEETON J. Van Amersfoort Racing	Tatuus 1'49.056
7	76	NARAC R. R-ace GP	Tatuus 1'48.874	8	TAPONEN T. Prema Racing	Tatuus 1'48.430
6	12	PRADEL G. US Racing	Tatuus 1'48.687	66	LIU R. US Racing	Tatuus 1'48.850
5	17	DOMINGUES I. Van Amersfoort Racing	Tatuus 1'48.538	15	BADOER B. Van Amersfoort Racing	Tatuus 1'48.616
4	47	LACORTE N. Prema Racing	Tatuus 1'48.327	14	AL DHAHERI R. Prema Racing	Tatuus 1'48.512
3	37	SZTUKA K. US Racing	Tatuus 1'48.155	31	BOHRA A. US Racing	Tatuus 1'48.207
2	23	LINDBLAD A. Prema Racing	Tatuus 1'48.085	20	DAVID Z. US Racing	Tatuus 1'48.144
1	13	WHARTON J. Prema Racing	Tatuus 1'47.943	3	UGOCHUKWU U. Prema Racing	Tatuus 1'48.018

The Driver n.8 (Taponen T.) drop 4 position Stewards decision n.8
The Driver n.16 (Nobles A.) drop 2 position Stewards decision n.9

